How to Apply for Permits Using the MyGov Online Portal



Table of Contents

How to Create Your Account	2
How to Complete your Credentials/ Contractor Registration	3
Contractor Requirements:	5
Contractor Insurance Requirements:	5
How to Complete your Permit Application	6
How to Request Inspections	8
Virtual Inspection Requests:	8
How to Locate Projects/Applications	9

How to Create Your Account

Step One:

• If you do not have an online account, select "**Create Account**" in the upper right corner. If you do have an account, select login.

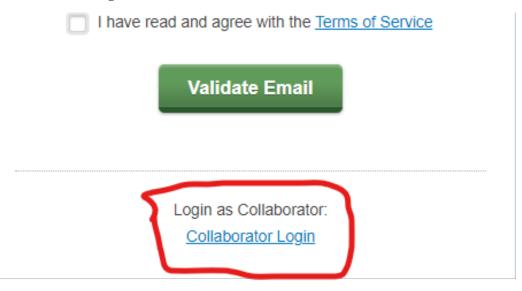
Номе	City Of Jersey Village, TX			Are you a collaborator? Create Account Login What's a collaborator?)
al mon	A State of the second s		-00		
		Questions? We Have Answers			
		0.	and the second second	and all	\$

Step Two:

• If you are creating your account for the first time, complete the information fields that pop up on the screen. Once you submit, you will then receive an email with a login code. If you have not received a login code after 15 minutes, please return to this screen, scroll down and click on "Collaborator Login" (see step below this one)

New	Collaborator Accou	int
P	ease use the form below to create a new Collaborator account.	
	What's a collaborator?	
First Name:		*
Last Name:		*
Email:		*
Password:		*


• If you are logging in to an existing account, scroll to the bottom of this screen and click on "Collaborator Login"



How to Complete your Credentials/ Contractor Registration

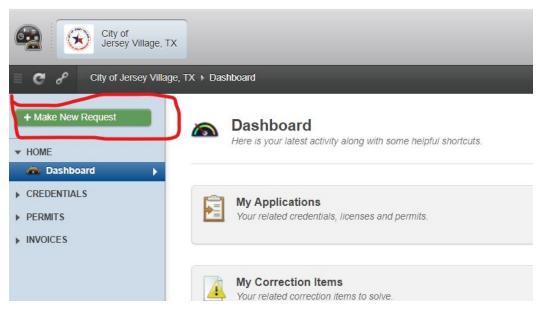
Step One:

• When you login to your account, you will land on your main dashboard. Here you will see the list of all the cities who utilize this system that you have created an account with. If you have already created an account for Jersey Village, you will click on "Get Started" to the right of City of Jersey Village, TX. If you do not see City of Jersey Village, TX, then you will want to click on "Request Access" in the upper left corner then type in City of Jersey Village, TX and click on the grey arrow to the right the send request.

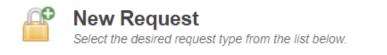


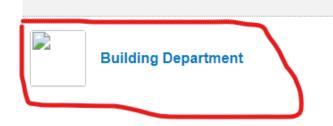
Step Two:

• Once you have access to the Jersey Village Dashboard, select "Make New Request" in the upper left corner



• Then click on "Building Department"





• Look for the applicable Credential type under credential manager, there are several so you may need to scroll down and search for the one applicable to you

City of Jersey Village,	тх				🧸 🔯 H
City of Jersey Villa	ge, TX Make New Request				Logout 🌣 🏚
+ Make New Request	CREDENTIAL MANAGER	Building Contractors			
HOME Dashboard CREDENTIALS PERMITS INVOICES		General Contractor This application is for issuance of a credential as a general contractor.	Fire System Contractor (Sprinklers' Alarms) This application is for issuance of a credential as a fire contractor.	Electrical Contractor This application is for issuance of a crederitial as an electrical contractor Plumbing Contractor This application is for issuance of a credential as a plumbing contractor.	Mechanical Contractor This application is for issuance of a credential as a mechanical contractor. Pence Contractor This application is for issuance of a credential as a fence contractor.
		Irrigation Contractor This application is for issuance of a credential as an irrigation contractor.	Pool Contractor This application is for issuance of a credential as a pool contractor.	Sign Contractor This application is for issuance of a credential as a sign contractor.	Roof Contractor This application is for issuance of a credential as a roof contractor.
		Excavation Contractor This application is for issuance of a credential as an excavation contractor.	Driveway Contractor This application is for issuance of a credential as a driveway contractor.	Concrete Contractor This application is for issuance of a credential as a concrete contractor.	
		Owner Contractors			
		Owner/Tenant This application is for issuance of a credential as an owner contractor for projects.	Hotel Owner This application is for issuance of a credential as a Hotel Owner.	Short Term Rental Owner This application is for issuance of a credential as a Short Term Rental Owner.	
		ROW Contractors			
		ROW Contractors This is to register as a ROW contractor			
		Engineer/Architect			

<u>Contractor Requirements:</u> Not every credential is going to require the same documents.

- ROW Contractors must submit a surety bond (min \$15k) in addition to the general liability.
- General Contractors, Pool Contractors, Excavation Contractors, Driveway Contractors, Sign Contractors, Concrete Contractors, fence Contractors, and Roof Contractors only need to submit their General Liability.
- Trade Contractors such as Electrical, Plumbing, Mechanical, Fire Systems, Irrigation will need to submit their state issued license in addition to their general liability.
- The Owner/ Tenant contractor credential is for Homeowners, Owners of Commercial property or Tenants who may be renting a commercial space—no insurance is required, simply scroll down and submit your request.
- Engineer/ Architect/ Permit Runner—no certificate of insurance is needed but an insured contractor will need to be added to the project before permit issuance.

<u>Contractor Insurance Requirements:</u> ALL CERTIFICATES OF INSURANCE <u>MUST</u> LIST THE CITY OF JERSEY VILLAGE AS THE ADDITIONAL INSURED, <u>NO EXCEPTIONS</u>. FAILURE TO PROVIDE WILL CAUSE A DELAY IN THE PROCESSING OF YOUR APPLICATION. YOUR CERTIFICATE MUST HAVE THE FOLLOWING INFORMATION:

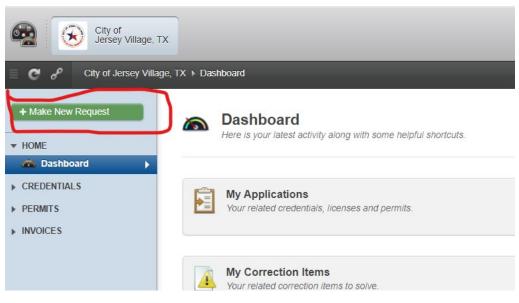
CITY OF JERSEY VILLAGE 16327 LAKEVIEW DR JERSEY VILLAGE, TX 77040

Once you have completed the information fields and uploading the applicable documentation, scroll down and submit your request. Please keep in mind to complete your application in its entirety otherwise there may be a delay in processing your request.

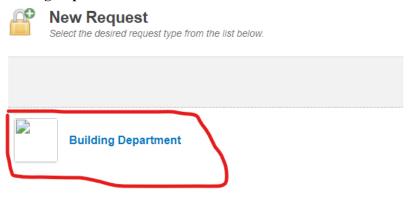
How to Complete your Permit Application

Step One:

• Select "Make New Request" in the upper left corner



• Then click on "Building Department"



• Scroll down to "**Permits & Inspection**" (It will be below the various Credential Types mentioned above and you may also need to scroll down). NOTE: Please keep an eye on the application you are selecting—Residential and Commercial have their own applications so be sure to grab the one applicable to your project. Staff cannot switch this one out and you will need to do a new application under the correct category if you complete the incorrect application.

City of Jersey Village,	тх				
P City of Jersey Villa	ge, TX → Make New Request				Welcom
te New Request	PERMITS & INSPECTIONS	Commercial Building Perm	nits		
ashboard Asshboard ENTIALS ITS CES		Building Pernit New (C) This application is for a new commercial building project: Residential Building Permit Building Permit New (R) This application is for a new residential building project.	its	_	
		Commercial Trade Permits			
		Electrical Permit (C) This application is for a new commercial electrical project.	Mechanical Permit (C) This application is for a new commercial mechanical/HVAC project.	Plumbing Permit (C) This application is for a new commercial plumbing project.	
		Residential Trade Permits			
		Electrical Permit (R) This application is for a new residential electrical project.	Mechanical Permit (R) This application is for a new residential mechanical/HVAC project.	Plumbing Permit (R) This application is for a new residential plumbing project.	
		ROW Permits			
		Public ROW Permits This is the application for Public ROW, Construction in public ROW			

• You will need to complete your application in its entirety to avoid delays. Please be as specific as possible in the description and if your application includes information fields such as these below, please ensure that everything applicable to your project is entered. Otherwise, your application will be denied and you will need to complete a new one, **NO EXCEPTIONS**

Requirements These are the requirements.	Field Name:	Value:
	Valuation [*] Cost of project.	\$
	New Heating (# of BTU's)	*
	New Air Conditioning (# of Systems)	*
	New Air Conditioning (# of Tons)	•
	New Cooling Tower (# of Units)	×
	Cooling Tower (# of Tons)	×
	# of Change-Outs Heating and/or Cooling	×
	# of Changeout Cooling Towers	*

How to Request Inspections

Step One:

• To request inspection, you will want to open the project you are needing to request inspection for, make sure you are under the "**Overview**" tab, and then scroll down to find the inspection you need. To the far right, you will want to click that yellow button that says "**Request**" and follow the prompts.

#23-0	#23-000593 - Building Permit New (R)						
Proje	ct Type: Building Permit New (R)	Department: Building D	epartment Applicant: ASHLEY LOPEZ	Permit Holder: ASHLEY LOPEZ	Project Manager: Ashley Lopez		
Overview	Reviews Inspections	Payments Docum	ents			Updates Comments C	contacts 🧟
* 📀	ADDRESS City of Jersey Village City of Jersey Village, TX USA						
Project S	Steps Information Fields Fee	s Credentials 🕕	Occupancy Information Correction Iten	ns 🕕			
>	Type: All Steps \$	All On Off Activ	ve Done			Search for Steps, Users of	or Status Q
STEP 00	Application Request		Ashley Lopez	Standard	✓ Accepted		
STEP 08	Print Permit		Ashley Lopez	Document	√ Issued		
STEP 35	Building Final (R)		X BBG Consulting, Inc.	Inspection	Pending Request		Request
STEP 38	Archive			Standard		L	

<u>Virtual Inspection Requests:</u> We also have a virtual inspection option available. Simply contact our third party inspection team at 281-317-0537 prior to leaving the work site.

How to Locate Projects/Applications

Credentials: Click on the "**Credentials**" drop down menu on the left hand side. Here you will be able to see your applications, active credentials, etc. and you can view the data by clicking on the 8 digit number that appears on the right.

Home CREDENTIALS	Requested Applications Here are all your selected applications.
Applications 1 >	APPLICATIONS: 1
Renewing 0	
Expiring 0	Department: All 🜲 Stage: All 🌲
Expired	
Revoked	ID: Type:
Estimate Fees	General Contractor
▶ PERMITS	Completed This application is for issuance of a credential as a
▶ INVOICES	

Permits: Click on the "**Permits**" drop down menu on the left hand side. Here you will be able to see all of your applications, active projects, etc. and you can view the data by clicking on the 8 digit number that appears on the right.

Home	Here are all your selected Projects.
► CREDENTIALS	
▼ PERMITS	PROJECTS: 1
📓 All 🔹 1 🕨	
E Active	Template: All
Requested 0	Template: All
Reviews	Project Details:
Inspections 1	Building Permit New (R)
Estimate Fees	Active
► INVOICES	